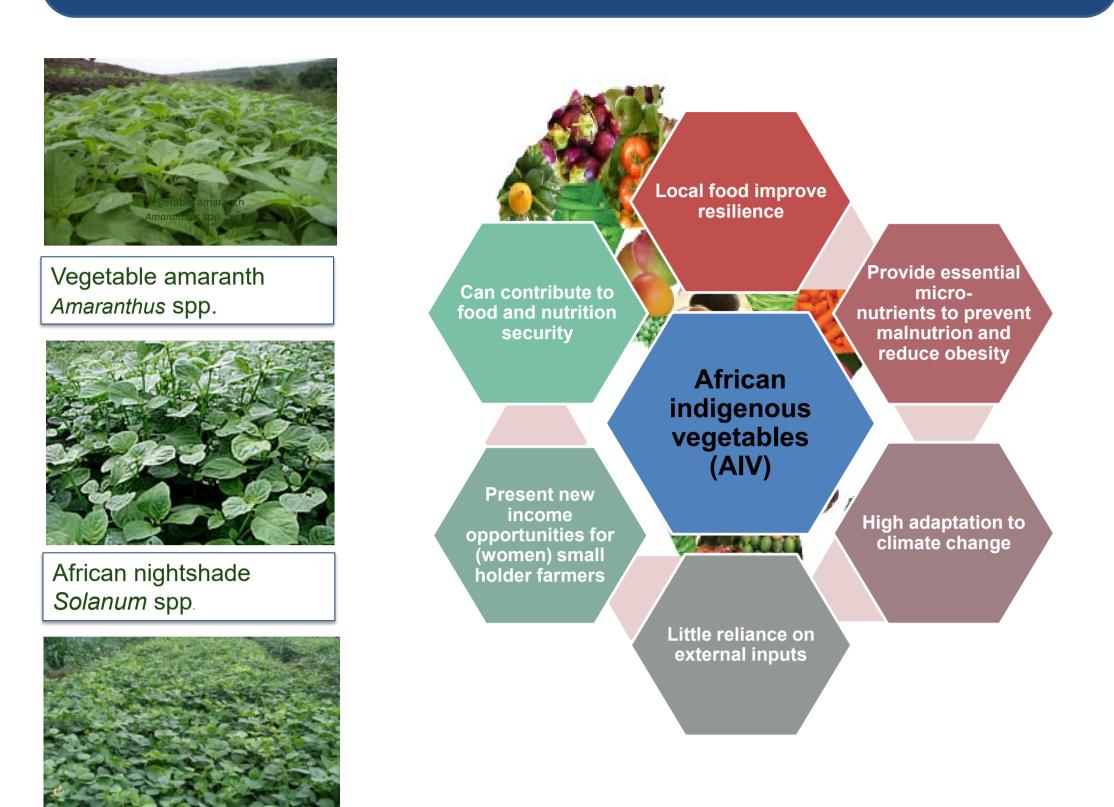
# Nutrition, gender and social cohesion effects of the commercialization of African indigenous vegetables on smallholder farmers

Prof. Dr. Susanne Huyskens-Keil Dr. Christoph Kubitza Dr. Sarah Hackfort Prof. Dr. Arnold M. Opiyo Prof. Dr. Caroline Stokes Prof. Dr Cornelia Rauh Ann-Marie Kalla-Bertholdt





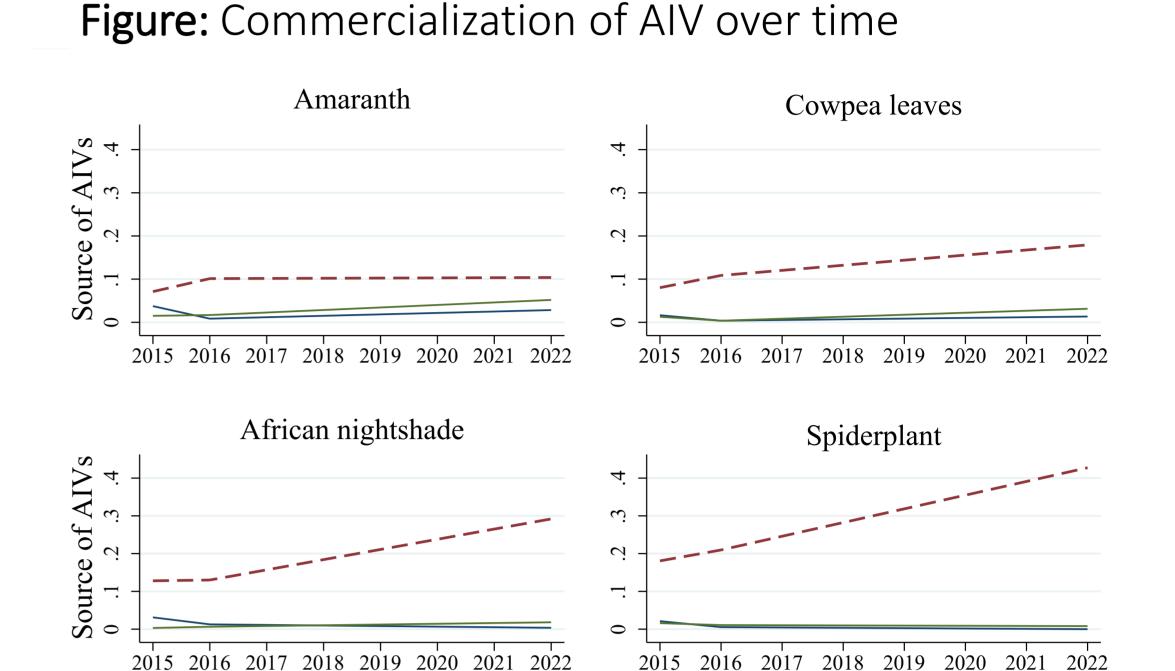
## **Background AIV**



## Research focus The effects of the commercialization of AIV

Within the framework of the project "Inclusive Food System Transition: Social Cohesion, Food & Health" (IFST), our case study analyzed the repercussions of the increasing commercialization of African indigenous vegetables (AIV) on smallholder farmers in Kenia that cultivated AIVs formerly for subsistence. We focus on the effects on:

- 1. Income
- 2. Nutrition
- 3. Social cohesion
- 4. Inclusion of women



Stored ---- Purchased
Gifted

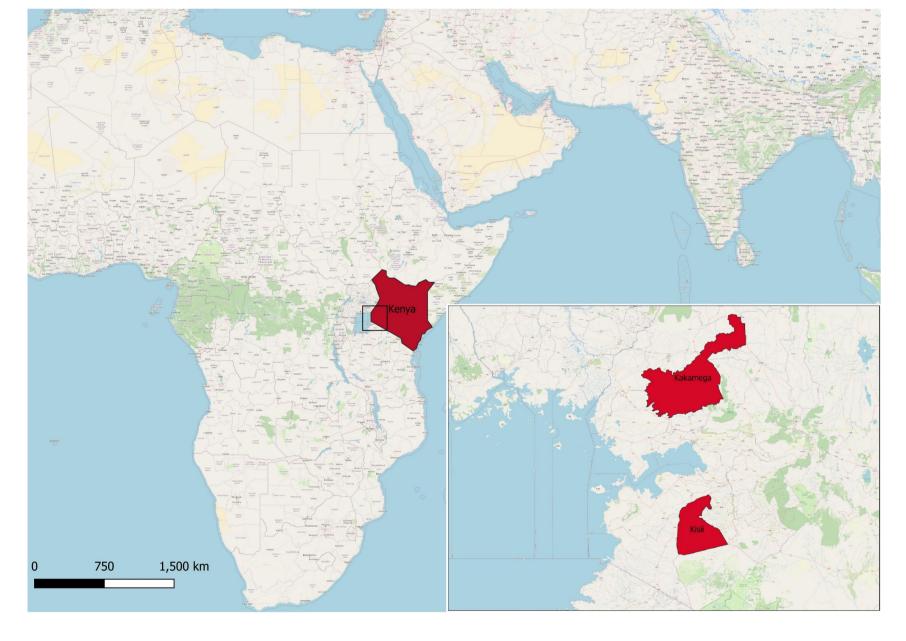
Notes: Own calculations HORTINLEA/IFST Project The remaining source is production which is not listed.

#### Data

#### Figure: Map of research region

Cowpea leaves

Vigna unguiculata



#### Data sources:

- 1. HORTINLEA project smallholder survey (2014-2016)
- 2. IFST project smallholder survey (2022)
- 3. IFST project focus group discussions (FDG) with small-holders (2022)

#### Methods

Year

#### **Qualitative research:**

- All transcripts have been deductively coded using the analytical categories that are key in the feminist economics framework and/or the social cohesion framework
- 20 FGDs: 10 women and 10 men-only groups with each 8-15 participants

#### **Quantitative research:**

- Panel data for farmers in 2022 (n=363) that were already interviewed in 2016 (n=396) to follow long-term trends (attrition rate of 9%)
- Fixed-effects models:  $Y_{it} = \beta_o + \beta_1 C_{it} + \beta_2' X_{it} + \gamma_t + \mu_i + \varepsilon_{it}$

## Results on income, nutrition and sharing

#### **Table:** Effects of AIV commercialization

	(1) Non-food expenditure in last 1 month (log PPP\$2015 per cap)	Household consumption of AIV in past 1 week (kg per cap)	Food expenditures in past 1 week (log PPP\$2015 per cap)	(4) Household Dietary Diversity Score (0-12)	Share of AIV production gifted (0-1)
Share of AIVs sold (0-1)	$0.238^{**}$	-0.016	-0.006	0.263	-0.020*
	(0.119)	(0.094)	(0.097)	(0.261)	(0.010)
Share of other crops sold (0-1)	0.079	-0.148	-0.141	-0.473*	0.007
	(0.131)	(0.144)	(0.109)	(0.285)	(0.013)
Other controls included	YES	YES	YES	YES	YES
F-Stat	3.612	2.628	3.919	3.694	1.525
Observations	724	724	712	724	724

*Notes*: Robust standard errors in parentheses. County dummies are included. \* p < 0.10, \*\* p < 0.05, \*\*\* p < 0.01

### Results on gender

- Men increasingly engage in AIV production with commercialization but do not take over the selling of AIV which is corrobrated by various quotes from the FGDs as well as regression analysis (results not shown here).
- This specific finding that women in the study region are able to retain control over marketing could potentially have been a key factor in avoiding detrimental effects on women's empowerment such as losing control over the financial revenues from selling AIV.

#### Conclusion

- With AIV commercialization smallholders' income increased (Table, col. 1) with women retaining largely control over the additional income from selling AIV.
- Nutrition outcomes such as AIV consumption, food expenditures and household dietary diversity scores remained unaffected (Table, col. 2-4).
- Informal sharing arrangements for AIVs in the community decreased, although no negative effect on perceptions on intra-community solidarity were found (Table, col. 5).
- → We find complex trade-offs in the context of commercialization of subsistence crops in sub-Saharan Africa.
- → With concerns about loss of community solidarity and informal sharing arrangements playing often a secondary role, additional income is a strong incentive for further growth of the AIV sector.



Photo: S. Hackfort.